Rev 1 - March 2019



Dust and Fume Extraction

AIRBENCH FP DOWNDRAUGHT BENCH



DESCRIPTION

The heavy duty AirBench FP range comprises 5 downdraught benches designed for higher surface loadings but also ideal for applications requiring customisation or additional fittings, for example customer-specific mounting attachments.

FP models can be supplied with a wide range of alternative filter configurations to suit different fume and dust extraction applications.

GENERAL SPECIFICATIONS

Power Supply	230v Single Phase - 110v Available
Surface Loading	150 kg - Higher Loadings on Request
Finish	Textured Grey powder coat - other finished available on request
Noise Level	70 dB(A) average across range

Specifications vary for some filter configurations.

Dimensions nominal; specifications subject to change

FEATURES

- Heavy Duty 2mm steel
- Fully welded and powder coated
- 3mm steel surface, perforated and powder coated
- Spring clamped filters
- Easy Filter removal
- Optional On/Off switch or speed control
- Optional Filter Monitoring

FILTER CONFIGURATIONS

Filter Category	Applications	Filters
A - Non Sparking Dusts	Aluminium, Wood, GRP, Stone Denibbing, Atmospheric dust	EU4/100 Pleated Panel
H - Fine Dusts	Toner, Carbon Fibre	EU8 Pleated Panel
F - Fine Dusts / Two Stage Filtration	Toner, Carbon Fibre & Higher Use Applications	EU4/50 Pleated Panel F7 High Efficiency Panel
B - Very Fine Dusts	Fingerprinting, Conservation Rapid Prototyping, Model Making	EU4/50 Pleated Panel F9 High Efficiency Panel
L - HEPA Filtered	Hazardous dust, optical, pharmaceuticals, cleanrooms	EU4/50 Pleated Panel Carbon Panel
E - Low Volume Fume	Solvents, Adhesives, Gases, Conformal Coating, Airbrushing, Spray Painting, Low Volumes	EU4/50 Pleated Panel Carbon Panel
R - Smoke and Fume	Soldering, Conservation, Brazing	EU4/50 Pleated Panel Carbon Panel F9 High Efficiency Panel
J - High Volume Fume	Solvents, Adhesives, Gases, Conformal Coatings, Airbrushing, Spray Painting, High Volumes	EU4/50 Pleated Panel 300mm Carbon Cell
C - Light Sparks	Light ferrous sanding, deburring, finishing, light sparks only	Labyrinth Baffle Disposable Media Pad F5/50 Flame retardant
S - Smoke & Fume	Soldering, Conservation, Brazing	EU4/50 Pleated Panel Carbon Panel F9 High Efficiency Panel

AES OFFER INSTALLATION AND SERVICE SUPPORT FOR ALL EQUIPMENT

Rev 1 - March 2019



Dust and Fume Extraction

AIRBENCH FP DOWNDRAUGHT BENCH

AVAILABLE MODELS

FP066784

Fan Type	Forward Curved Centrifugal
Standard Fan Power	0.17 kW
Nominal Airflow	1500 m ³ /h @ 100 Pa 1.2 m/s at surface
Dimensions	674 x 660 x 840 mm
Actual Vented Area	610 x 656 mm



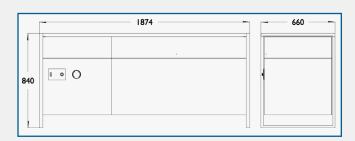
FP126784

Fan Type	Forward Curved Centrifugal
Standard Fan Power	0.37 kW
Nominal Airflow	3000 m ³ /h @ 100 Pa 1.2 m/s at surface
Dimensions	1274 x 660 x 840 mm
Actual Vented Area	1210 x 656 mm



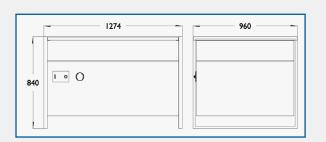
FP186784

Fan Type	Forward Curved Centrifugal
Standard Fan Power	0.57 kW
Nominal Airflow	4500 m³/h @ 100 Pa 1.2 m/s at surface
Dimensions	1874 x 660 x 840 mm
Actual Vented Area	1810 x 656 mm



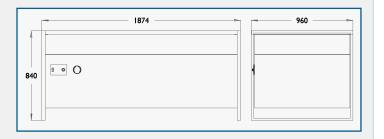
FP129784

Fan Type	Forward Curved Centrifugal	
Standard Fan Power	0.57 kW	
Nominal Airflow	4500 m³/h @ 100 Pa 1.2 m/s at surface	
Dimensions	1274 x 960 x 840 mm	
Actual Vented Area	1210 x 956 mm	



FP189784

Fan Type	Forward Curved Centrifugal
Standard Fan Power	2 x 0.57 kW (1.14 kW Total)
Nominal Airflow	6250 m³/h @ 100 Pa 1.2 m/s at surface
Dimensions	1874 x 960 x 840 mm
Actual Vented Area	1810 x 956 mm



AES OFFER INSTALLATION AND SERVICE SUPPORT FOR ALL EQUIPMENT



Dust and Fume Extraction

AIRBENCH FP DOWNDRAUGHT BENCH - ACCESSORIES

Modrack

500 enclosure w/ mounts Posts Light and support shelf 300 mm shelf Rear panel with bin rails 2 x socket service panel Airline service panel Airline/socket panel 110 V socket panel

Dimensions

600 x 600

2 x socket service channel Airline service channel Airline/socket channel 110 V service channel

Part Codes

604014

1m Enclosure with Top
M Bench
0
0

300 mm enclosure

Bench

600 x 900	604015
1200 x 600	604016
1800 × 600	604017
1200 x 900	604018
1800 x 900	604019
600 x 600	604001
600 x 900	604002
1200 × 600	604003
1800 × 600	604005
1200 x 900	604006
1800 × 900	

Rev 1 - March 2019



Dust and Fume Extraction

AIRBENCH FP DOWNDRAUGHT BENCH - ACCESSORIES

Dubbas wattis	Dimensions	David Codes
Rubber matting	Dimensions	Part Codes
	600 x 600	607003 x 1
Bench	600 x 900	607001 x 1
200	1200 x 600	607002 x 1
	1800 x 600	607004 x 1
	1200 x 900	607001 x 2
7	1800 x 900	607001 x 3
MDF surfaces		
and the second	600 x 600	607010
Bench	600 x 900	607013
::01	1200 x 600	607011
	1800 x 600	607012
	1200 x 900	607014
	1800 x 900	607015
Castors	Item	Part Code
0.	Castors	WFP
Adjustable height		
Beach	Lifting Mechanism - Manual	602200
	Lifting Mechanism - Powered	602201

AES OFFER INSTALLATION AND SERVICE SUPPORT FOR ALL EQUIPMENT