

Datasheet Reference No: DF-CF01 Rev. 4 - November 2023

Dust and Fume Extraction

GEOVENT CENTRIFUGAL FAN MSFG 200



DESCRIPTION

The Geovent MSFG centrifugal fan with forward curving impeller is used for extraction within industry for spot extraction from work processes such as welding fumes, soldering smoke, exhaust extraction, grinding and painting extraction.

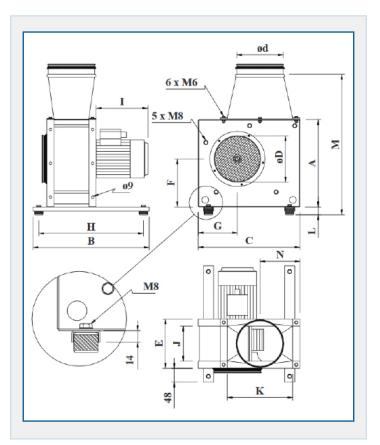
The MSFG centrifugal fans with forward curving impeller are produced in sizes from 400 m³/h to 4.900 m³/h in medium pressure ranges. The fans are ideal for both individual extraction and larger central extraction systems.

The fan is made 100% galvanized steel for optimum corrosion resistance and therefore it is suitable for outdoor roof or wall installation.

A full range of accessories is available such as flex connection, mountings, rain shield, motor protection, pressure monitor and soundproof box. As standard we supply supporting bracket with vibration absorbers, inlet nozzle with net and clamp for mounting the required outlet flange.

TECHNICAL SPECIFICATION

Motor	Directly driven by a B5			
Flange Motor	Sealing Class IP-55			
Voltage	3x400V or 1x230V / 50Hz			
Airflow (MSFG)	2400 m³/h			
Pressure (MSFG)	1450 Pa			



Dimension Table for MSFG Fans (mm			
Туре	200		
А	350		
В	400		
С	400		
D	200		
E	180		
F	205		
G	165		
Н	360		
I	205		
J	130		
К	250		
L	27		
М	577		
Ν	150		
Weight	18 KG		

AES OFFER INSTALLATION AND SERVICE SUPPORT FOR ALL EQUIPMENT



Rev. 4 - November 2023

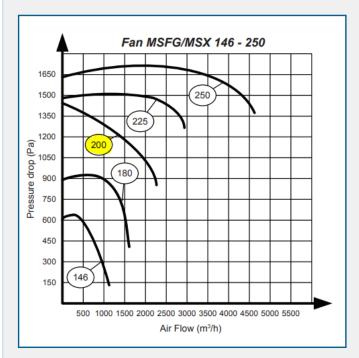
Dust and Fume Extraction

GEOVENT CENTRIFUGAL FAN MSFG 200

PRESSURE LOSS - MSFG/MSX

The fans ampere usage is based on 3PH 400V motors. When Single Phase 230V motors (For fan sizes 146-200) are used, it is possible to use a factor of around 2.7 to get the approximate ampere usage (can vary depending on model).

The air measurements are made without using an outlet flange on the outlet side and at a temperature of 20°C. The pressure drop measured in Pascals indicates the static pressure of the fan.





ACCESSORIES

Soundproof box for sound level reduction. The fan is enclosed in a wind and waterproof galvanised box. The sound is typically subdued to 8-15 dB(A)



Outlet flange, in hot-galvanised steel. Supplied in several different sizes, used to transition from the fan's square yield.



AES OFFER INSTALLATION AND SERVICE SUPPORT FOR ALL EQUIPMENT

0141 892 6690

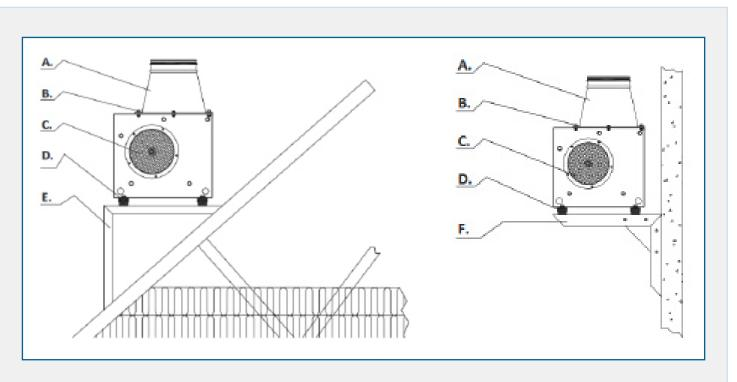


Datasheet Reference No: DF-CF01

Rev. 4 - November 2023

Dust and Fume Extraction

GEOVENT CENTRIFUGAL FAN MSFG 200



MOUNTING CONFIGURATIONS

- A Outlet flange
- B Clamp
- C Inlet in sleeve

- **D** Supporting Angles
- E Roof Bracket GB15°-45°
- F Wall Bracket

PART CODES

AES Part code	Part. Number Model		Power (kW)	Voltage (V)	Current (A)	
DF-CF02-203	31-002	MSFG 200-3	1.10	400V 3PH	2.6	
DF-CF02-201	31-006	MSFG 200-1	1.10	230V 1PH	3.4	

SOUND DATA - MEASURED AT INLET

Туре	125 Hz	250 Hz	500 Hz	1000 Hz	2000 Hz	4000 Hz	8000 Hz	Lp, dB (A)	Lp, 1m
MSFG 200	80	83	72	71	71	66	61	78	72

AES OFFER INSTALLATION AND SERVICE SUPPORT FOR ALL EQUIPMENT

info@aessolutions.co.uk